

#### 1. 適用範圍 / SCOPE

WE50 系列,適用於純電動汽車和混合動力汽車的全範圍分斷熔斷器。 WE50 series, general purpose fuse for EV/HEV.



#### 2. 產品型號 / TYPE

例「example」:

WE50	100A	500V
↓	↓	↓
1	2	3

- ① 系列號 / Series Number
- ②額定電流 / Rated Current
- ③額定電壓 / Rated Voltage

#### 3. 額定電流和額定電壓/ RATED CURRENT AND RATED VOLTAGE

額定電流 / Rated Current: 60A~300A 額定電壓 / Rated Voltage: 500V DC

#### 4. 標示 / MARKING

保險絲上需有下列標示/The fuses shall have the following marking 🥻

製造工廠的標識+系列號/Manufacture's Logo+ Part Number:

額定電流+額定電壓/ Rated Current (A)+ Rated Voltage(V):

WE50 \_\_A \_\_V DC

#### 注意 / Note:

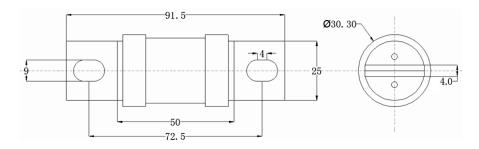
對標示的大小和位置沒有規定 / Size and position of the markings shall not be provided.

#### 5. 外觀及形狀 / APPEARANCES AND CONFIGURATION

5-1 外觀:不應有破碎、明顯的污斑。 Appearances: There shall not be break up and any remarkable blotch.

#### 6. 工程圖和結構 / OUTLINE DRAWING AND STRUCTURE

6-1 工程圖(單位:mm) / Outline Drawing and Dimensions (Unit: mm)





### 7. 電氣特性 / ELECTRICAL CHARACTERISTICS

Electrical Characteristics			
% of Ampere Rating (A)	Operating		
	Min	Max	
200%	1s	300s	
300%	0.2s	30s	
500%	0.1s	10s	

## 說明/Specifications

品名 Type	料號 Ordering P/N WE50-XXX-CT	額定電流 Rated Current	分斷能力 Interrupting rating
	WE50-60-CT	60A	
	WE50-70-CT	70A	
	WE50-80-CT	80A	
	WE50-90-CT	90A	500Vdc/20kA
WE50	WE50-100-CT	100A	300 V dC/20R/1
	WE50-125-CT	125A	
	WE50-150-CT	150A	
	WE50-175-CT	175A	
	WE50-200-CT	<b>2</b> 00A	
	WE50-250-CT	250A	
	WE50-300-CT	300A	500Vdc/10kA

#### 備注:/Remark:

\*熔斷器隨溫度變化降額係數: -0.13%/C

Percentage of change in fuse current carry capability Change in ambient temperature : -0.13%/C

\*溫升/ Temperature Rise: 額定電流下小於等於 75K <=75K with rated current 60%額定電流小於等於 45K

<=45K with 60% of rated current 60%






### 8. 時間電流曲線 Time-Current Curve

# **Time Current Curve**







#### 9. 環境特性 / ENVIRONMENTAL CHARACTERISTIC

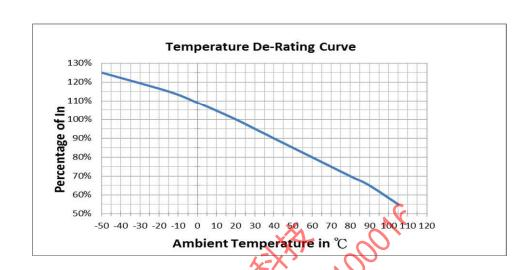
9-1 操作溫度範圍: -55℃~125℃ / Operating Temperature:-55℃~125℃

若貴司操作環境溫度超出25±5℃範圍,在選用保險絲規格時, 需考慮操作環境溫度對保險絲的影響。

請參照:溫度-電流曲線圖。

When choosing the fuse's specification, if the operating environmental temperature beyond the scope from 20~30°C, you should consider the environmental temperature's affection to fuses.

Please refer: Temperature-Current curve:





#### 9-2 存儲條件 / Storage Conditions

在溫度+10℃~60℃、相對濕度≦75%的密閉條件下可存放3年。

Under airtight in temperature+ $10^{\circ}$ C  $\sim$  60°C  $\cdot$  relative humidity  $\leq$  75% can store 3 years.

在溫度+10℃~60℃、相對濕度為 95%的非露天下最多可存放 30 天。

Without dew in temperature+ $10^{\circ}$ C  $\sim 60^{\circ}$ C  $\sim$  relative humidity be 95% maximum value for 30days.

#### 10. 安裝方式及條件 / INSTALLATION WAY AND PARAMETERS

10-1 螺栓安裝,提供其他安裝方式選擇

Stud-mount, optional for other installtion

#### 11. 安全認證及編號 / STANDARDS AND APPROVALS

UR	E483392 (30A~400A JDYX2 )
CUR	E483392 (30A~400A JDYX8 )

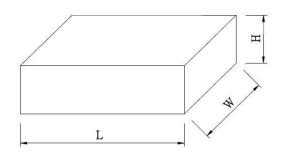


# 12. 包裝及数量 / Packing and Quantity

#### 12-1 数量/ Quantity

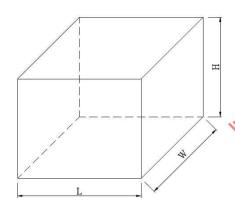
规格 Specification	內盒 / Inner box .	外箱 / Outer carton
WE50-XXX-CT	1PCS	129PCS

#### 12-2 内盒 / Inner box



		單位/	Unit: mm
规格/Specification	L	W	Н
WE50-XXX-CT	31±5	31±5	92±5

#### 12-3 外箱 / Outer carton



X	2/6	單位/Unit: mm		
(EXX)	规格/Specification	L	W	Н
-163	WE50-XXX-CT	380±5	245±5	200±5
0122.U				

#### 13.其他 / OTHERS

- 13-1 如果在使用中有超出本規格書的要求,必須經由雙方協商確認.
  In the event that an impropriety is found beyond this specification, it shall be fixed by mutual agreement between the parties.
- 13-2 如果本規格書有不適當的情況,必須通過雙方協商並由本公司修改. In the event that an impropriety is found in this specification, WALTER ELECTRONIC CO., LTD. shall amend it by mutual agreement between the parties.

版次	製作	確認	審核
第二版	侯愛珍	吳讓彬	Andrew

# UL Product iQ™



# JFHR8.E483392 - SPECIAL-PURPOSE FUSES CERTIFIED FOR CANADA - COMPONENT

# Special-purpose Fuses Certified for Canada - Component

See General Information for Special-purpose Fuses Certified for Canada - Component

#### SUZHOU WALTER ELECTRONIC CO LTD

E483392

NO.99 Xinli Road

Fenhu Technic Development Zone

Wujiang, Jiangsu 215211 CHINA

Capacitor fuse, Model(s) WHCT, WHEET, WHFT, WHFM, WHFMM, WLCT, WLET, WLMMT, WLMT

Fuses, for protection of semiconductor device, Model(s) HV110, HV110.PV followed by 0.1 thru 32, followed by AP or BP or CP or TH or blank

Fuses, for protection of semiconductor device, Model(s) WH60

**Fuses, for protection of semiconductor device**, Model(s) WL10, followed by 0.1 thru 50, followed by AP or BP or CP or TH or blank

Fuses, for protection of semiconductor device, Model(s) WL20 followed by 0.1 thru 50, followed by AP or BP or P1 or I or blank

Fuses, for protection of semiconductor device, Model(s) WL25 followed by 0.1 thru 32, followed by AP or BP or CP or P1 or blank

Fuses, for protection of semiconductor device, Model(s) WL30 followed by 0.1 thru 32, followed by AP or BP or P1 or I or blank

**Fuses, for protection of semiconductor device, Model**(s) WL35, followed by 0.1 thru 50, followed by AP or BP or CP or TH or blank

Fuses, for protection of semiconductor device, Model(s) WL40 followed by 0.1 thru 32, followed by AP or BP or CP or P1 or blank

Fuses, for protection of semiconductor device, Model(s) WL50 followed by 0.1 thru 32, followed by AP or BP or I or P1 or blank

Semiconductor Fuse, Model(s) WD22, followed by -100 thru -400, and may followed by M8, M10, CT or blank

Semiconductor Fuse, Model(s) WD25, followed by -100 thru -400, and may followed by M8, M10, CT or blank.

Semiconductor Fuse, Model(s) WD35, followed by -100 thru -400, and may followed by M8, M10, CT or blank

**Semiconductor Fuse**, Model(s) WD38, followed by -100 thru -400, and may followed by M8, M10, CT or blank; followed by -300 thru -630, followed by VT.

**Semiconductor Fuse**, Model(s) WD60, followed by -100 thru - 400, followed by BT, CT, CTB, M8, M10 or blank; followed by -300 thru - 700, followed by VT, followed by M8, M10 or blank

**Semiconductor Fuse**, Model(s) WD63, followed by -100 thru - 400, followed by BT, CT, CTB, M8, M10 or blank; followed by -300 thru - 700, followed by VT, followed by M8, M10 or blank.

Semiconductor Fuse, Model(s) WE30, followed by -50 thru -200, and may followed by M8, M10 or blank

Semiconductor Fuse, Model(s) WE35, followed by -50 thru -200, and may followed by M8, M10 or blank

Semiconductor Fuse, Model(s) WE38, followed by -50 thru -200, and may followed by M8, M10 or blank.

Semiconductor Fuse, Model(s) WE40, followed by -50 thru -200, and may followed by M8, M10 or blank

Semiconductor Fuse, Model(s) WE50, followed by -30 thru - 400, followed by M8, M10 or blank

Semiconductor Fuse, Model(s) WE53, followed by -30 thru - 400, followed by M8, M10 or blank

Semiconductor Fuse, Model(s) WE55, followed by -30 thru - 400, followed by M8, M10 or blank

Semiconductor Fuse, Model(s) WH25, followed by -5 thru -80, and may followed by M6, M8 or blank

Semiconductor Fuse, Model(s) WH28, followed by -5 thru -80, and may followed by M6, M8 or blank.

Semiconductor Fuse, Model(s) WH30, followed by -5 thru - 100, followed by A, M6, M8, M8L or blank

Semiconductor Fuse, Model(s) WH33, followed by -5 thru - 100, followed by A, M6, M8, M8L or blank

Semiconductor Fuse, Model(s) WH40, followed by -5 thru - 100, followed by A, M6, M8, M8L or blank

Semiconductor Fuse, Model(s) WH42, followed by -5 thru - 100, followed by A, M6, M8, M8L or blank

Semiconductor Fuse, Model(s) WH62, followed by -5 thru -200, and may followed by A, M6, M8, M8L or blank

Special Purpose Fuse, Model(s) WM70, followed by ampere 0.1-63 and may followed by suffix P, BT or Blank

Special Purpose Fuses, Model(s) LFC, LFP

@ - followed by 0.1 thru 32, followed by AP or BP or CP or TH or blank.



Marking: Company name or trademark 💜 , model designation and the Recognized Component Mark for Canada



Last Updated on 2019-09-12

The appearance of a company's name or product in this database does not in itself assure that products so identified have been manufactured under UL's Follow-Up Service. Only those products bearing the UL Mark should be considered to be Certified and covered under UL's Follow-Up Service. Always look for the Mark on the product

UL permits the reproduction of the material contained in the Online Certification Directory subject to the following conditions: 1. The Guide Information, Assemblies, Constructions, Designs, Systems, and/or Certifications (files) must be presented in their entirety and in a non-misleading manner, without any manipulation of the data (or drawings). 2. The statement "Reprinted from the Online Certifications Directory with permission from UL" must appear adjacent to the extracted material. In addition, the reprinted material must include a copyright notice in the following format: "© 2019 UL LLC"